

Diversity of the faculty at the University of California Davis School of Medicine: 2017-18 Annual Departmental Reports

Diversity in the academy: It's fundamental to the mission

Diversity is fundamental to the defined mission of The University of California (UC) to serve the interests of the State of California, which requires access to the University and equal opportunity for all groups. However, the UC has faced tremendous challenges in recruiting, retaining and promoting a diverse faculty. There is an urgent need to improve on these efforts and outcomes in order for the University to satisfy its core mission to serve the interests of the State of California as described in the Regents Policy 4400: http://regents.universityofcalifornia.edu/governance/policies/4400.html.

A critical aspect of the Regents Policy is the explicit recognition of:

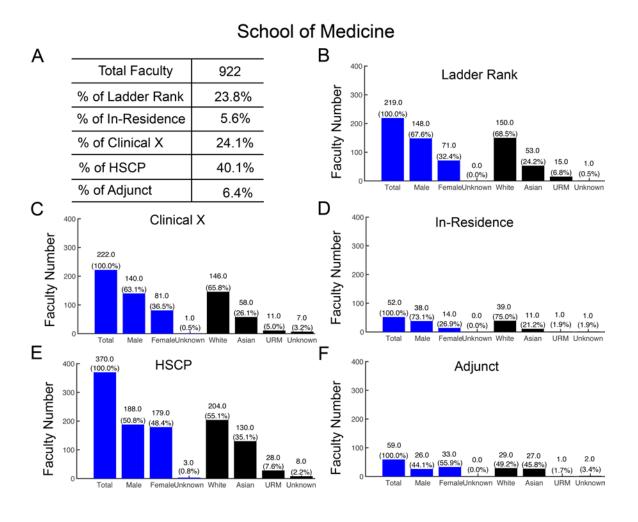
"..the acute need to remove barriers to the recruitment, retention, and advancement of talented students, faculty, and staff from historically excluded populations who are currently underrepresented."

This report is intended to serve as the indicator of the current state of diversity in the UC Davis School of Medicine. These data compilations include individual departmental data as of December 20, 2017. Also shown for comparison is School of Medicine overall data at the same point in time, as well as the national availability workforce data. The department data is shown as a green bar when the department is greater than 10% above the national workforce availability pools (more diverse). Red indicates more than 10% below national workforce availability pools (less diverse). Black bars indicate a

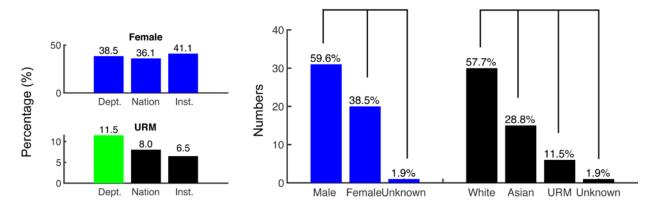
close association (within 10%) of departmental diversity and national workforce availability.

We hope that this information provides you with a useful baseline for your faculty diversity efforts. We look forward to working with you on future recruitments to help you reach your diversity goals!

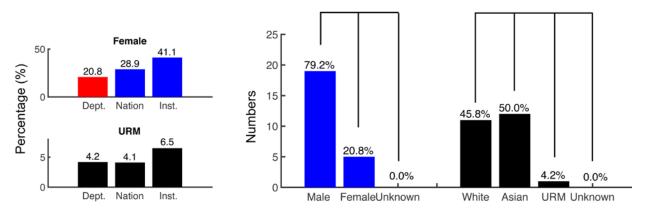
Gender and Ethnicity profile for School of Medicine faculty.



Anesthesiology and Pain Medicine



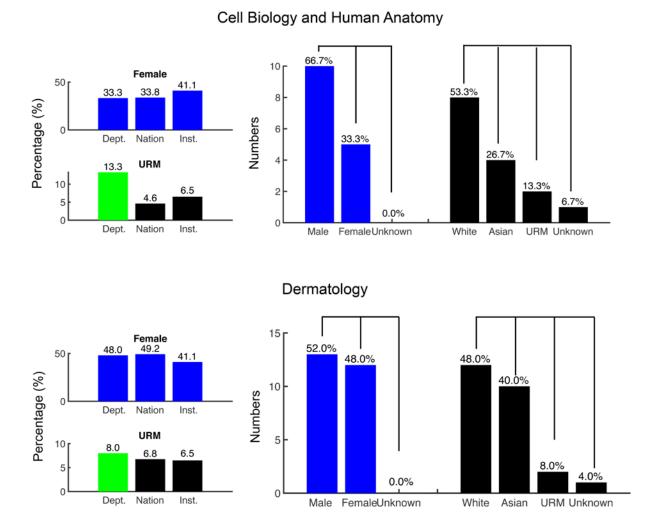
Biochemistry and Molecular Medicine



Dept.: Departmental data is from UC Davis School of Medicine

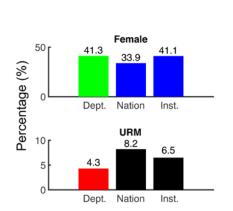
Nation: National data is from *U.S. Medical School Faculty, 2016 (table 16)* [1]. <u>URM</u> includes American Indian/Alaskan Native, Black or African American, Hispanic, Latino or Spanish origin, Native Hawaiian or Other Pacific Islander, Multiple Race – Hispanic.

(Not included: Other Race, Multiple Race – Non-Hispanic and Unknown)

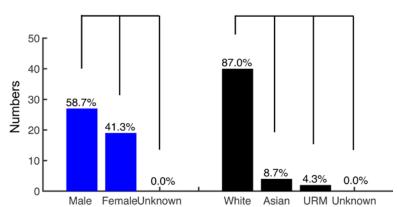


Dept.: Departmental data is from UC Davis School of Medicine

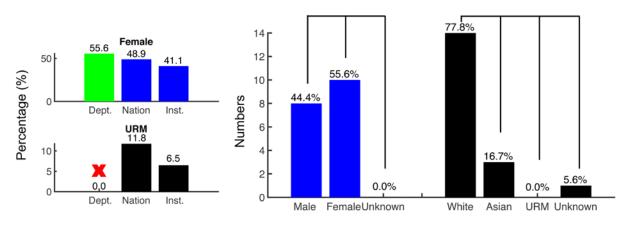
(Not included Other Race, Multiple Race – Non-Hispanic and Unknown)



Emergency Medicine



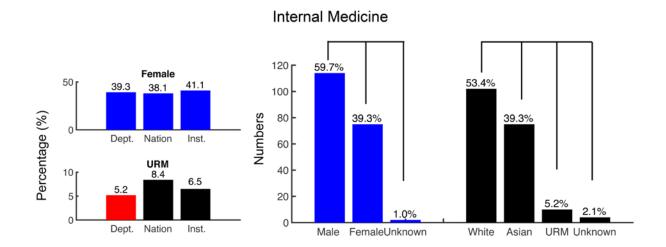
Family and Community Medicine



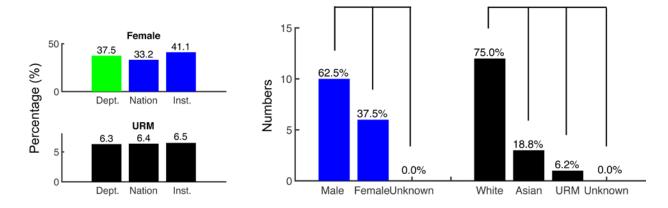
Dept.: Departmental data is from UC Davis School of Medicine

Nation: National data is from *U.S. Medical School Faculty, 2016 (table 16)* [1]. <u>URM</u> included American Indian/Alaskan Native, Black or African American, Hispanic, Latino or Spanish origin, Native Hawaiian or Other Pacific Islander, Multiple Race – Hispanic.

(Not included Other Race, Multiple Race – Non-Hispanic and Unknown)



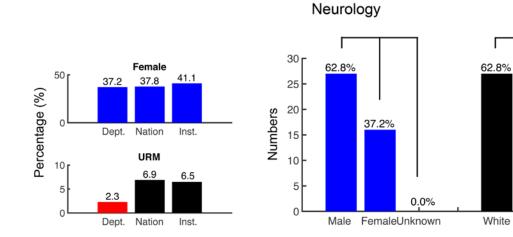
Medical Microbiology and Immunology



Dept.: Departmental data is from UC Davis School of Medicine

Nation: National data is from *U.S. Medical School Faculty, 2016 (table 16)* [1]. <u>URM</u> included American Indian/Alaskan Native, Black or African American, Hispanic, Latino or Spanish origin, Native Hawaiian or Other Pacific Islander, Multiple Race – Hispanic.

(Not included Other Race, Multiple Race – Non-Hispanic and Unknown)



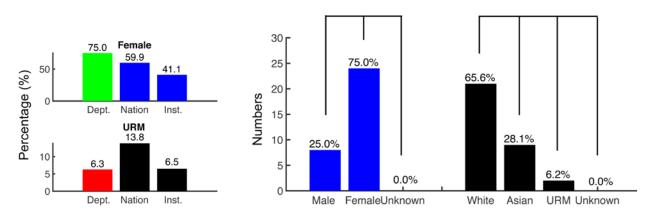
Obstetrics and Gynecology

34.9%

Asian

0.0%

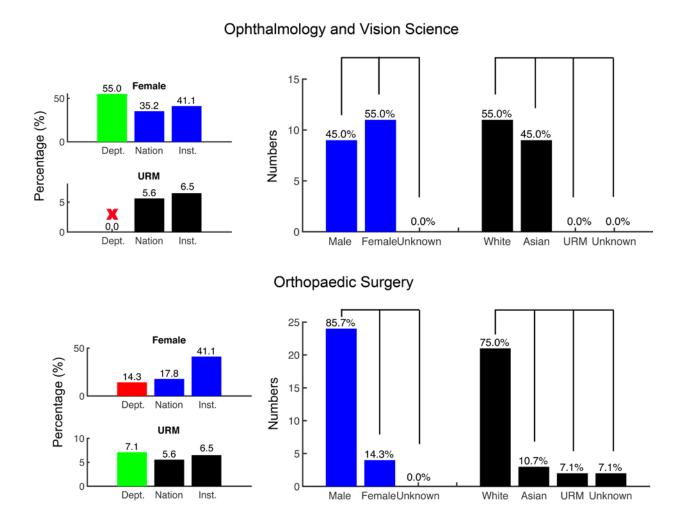
URM Unknown



Dept.: Departmental data is from UC Davis School of Medicine

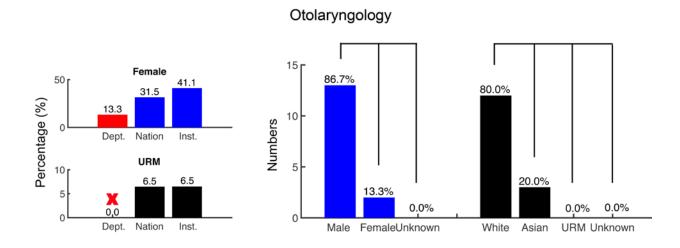
Nation: National data is from *U.S. Medical School Faculty, 2016 (table 16)* [1]. <u>URM</u> included American Indian/Alaskan Native, Black or African American, Hispanic, Latino or Spanish origin, Native Hawaiian or Other Pacific Islander, Multiple Race – Hispanic.

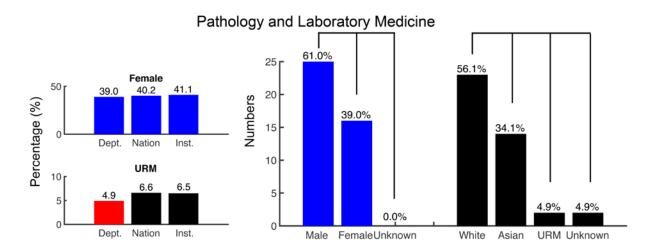
(Not included Other Race, Multiple Race – Non-Hispanic and Unknown)



Dept.: Departmental data is from UC Davis School of Medicine

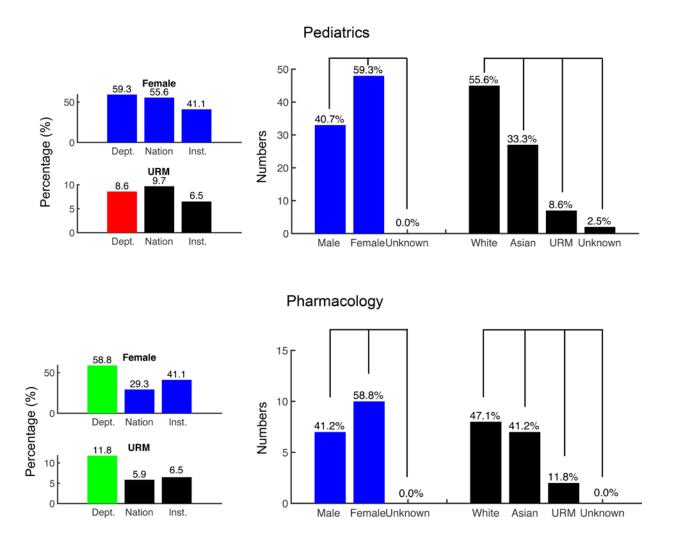
(Not included Other Race, Multiple Race – Non-Hispanic and Unknown)





Dept.: Departmental data is from UC Davis School of Medicine

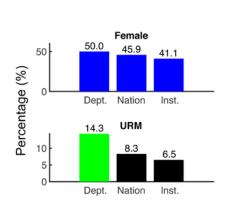
(Not included Other Race, Multiple Race – Non-Hispanic and Unknown)

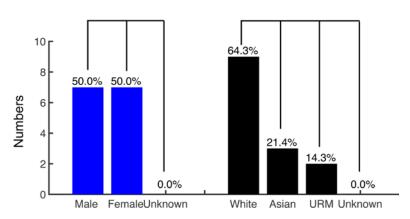


Dept.: Departmental data is from UC Davis School of Medicine

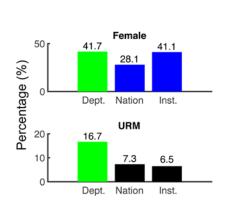
(Not included Other Race, Multiple Race – Non-Hispanic and Unknown)

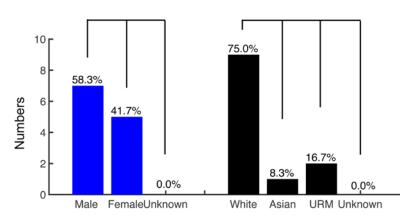
Physical Medicine and Rehabilitation





Physiology and Membrane Biology



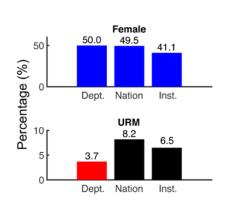


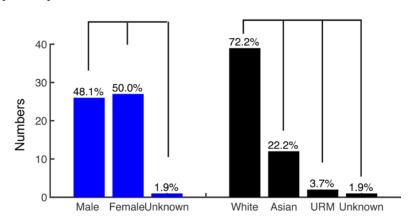
Dept.: Departmental data is from UC Davis School of Medicine

Nation: National data is from *U.S. Medical School Faculty, 2016 (table 16)* [1]. <u>URM</u> included American Indian/Alaskan Native, Black or African American, Hispanic, Latino or Spanish origin, Native Hawaiian or Other Pacific Islander, Multiple Race – Hispanic.

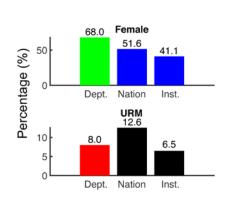
(Not included Other Race, Multiple Race – Non-Hispanic and Unknown)

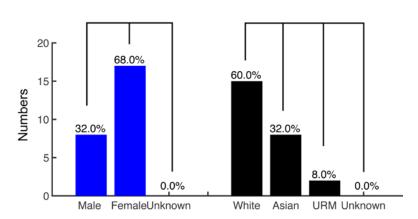
Psychiatry and Behavioral Sciences





Public Health Sciences

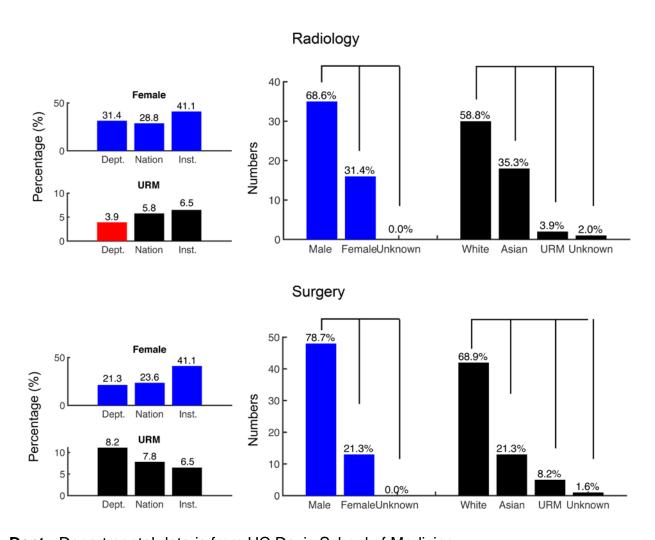




Dept.: Departmental data is from UC Davis School of Medicine

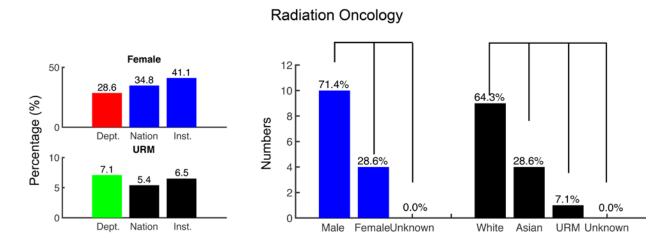
Nation: National data is from *U.S. Medical School Faculty, 2016 (table 16)* [1]. <u>URM</u> included American Indian/Alaskan Native, Black or African American, Hispanic, Latino or Spanish origin, Native Hawaiian or Other Pacific Islander, Multiple Race – Hispanic.

(Not included Other Race, Multiple Race – Non-Hispanic and Unknown)

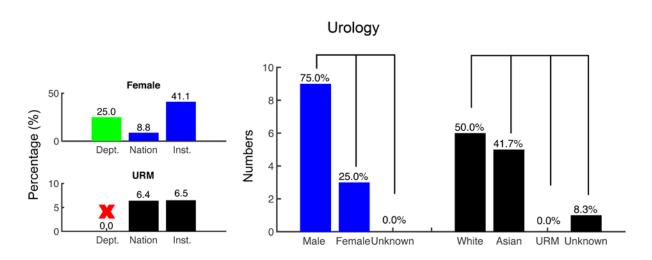


Dept.: Departmental data is from UC Davis School of Medicine

(Not included Other Race, Multiple Race – Non-Hispanic and Unknown)

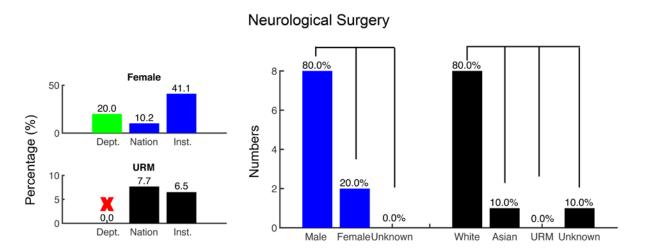


Dept.: Departmental data is from UC Davis School of Medicine **Nation:** National data is from Table 8: Practice Specialty by Race and Ethnicity 2013 in [2]. <u>URM</u> included American Indian/Alaskan Native, Black or African American, Hispanic/Latino. (Not included Other Race).



Dept.: Departmental data is from UC Davis School of Medicine **Nation:** National data is from [3] (*Data was collected from practicing urologists.* <u>URM</u> included Black or African American, Hispanic/Latino. (Not included Other Race/Multiple Race).

Inst.: Institution data is from the Schools of Human Health (SOM and BIMSON).



Dept.: Departmental data is from UC Davis School of Medicine. **Nation:** National data is from Table 8: Practice Specialty by Race and Ethnicity 2013 in [2]. <u>URM</u> included American Indian/Alaskan Native, Black or African American, Hispanic/Latino. (Not included Other Race).

Inst.: Institution data is from the Schools of Human Health (SOM and BIMSON).

References:

- 1. *U.S. Medical School Faculty, 2016.* Available from: https://www.aamc.org/data/facultyroster/reports/475478/usmsf16.html.
- 2. Diversity in the Physician Workforce: Facts & Figures 2014. Available from: http://aamcdiversityfactsandfigures.org/section-v-additional-detailed-tables/.
- 3. The State of the Urology Workforce and Practice in the United States 2017, in American Urological Association. 2017.